
Using data to ignite and sustain employment systems change







I Love Data!







Work and poverty: What's the relationship?

Individuals With a Cognitive Disability Are More Likely to Be Unemployed and Live in Poverty

WORK

74%

People with no disability

People with any disability

25%
People with a cognitive disability

POVERTY

12% People with no disability

27% Deople with any disability



American Community Survey, 2016





Who lives below the poverty threshold?

SSI* Beneficiaries with Intellectual Disabilities are Unlikely to Work

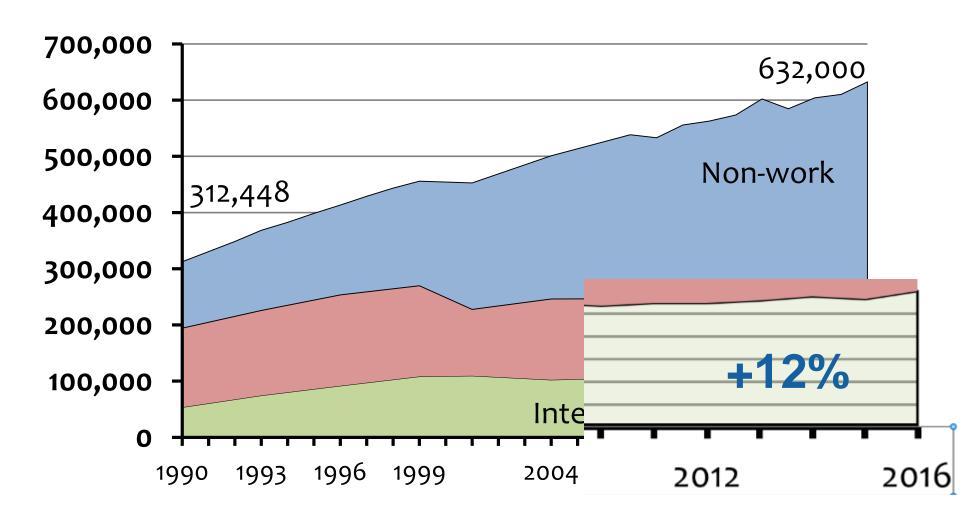


Social Security Administration, 2016





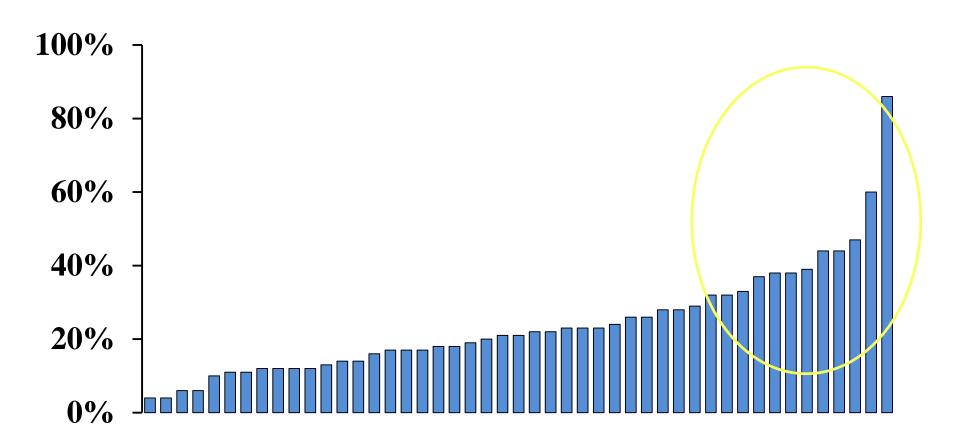
But we are making progress!







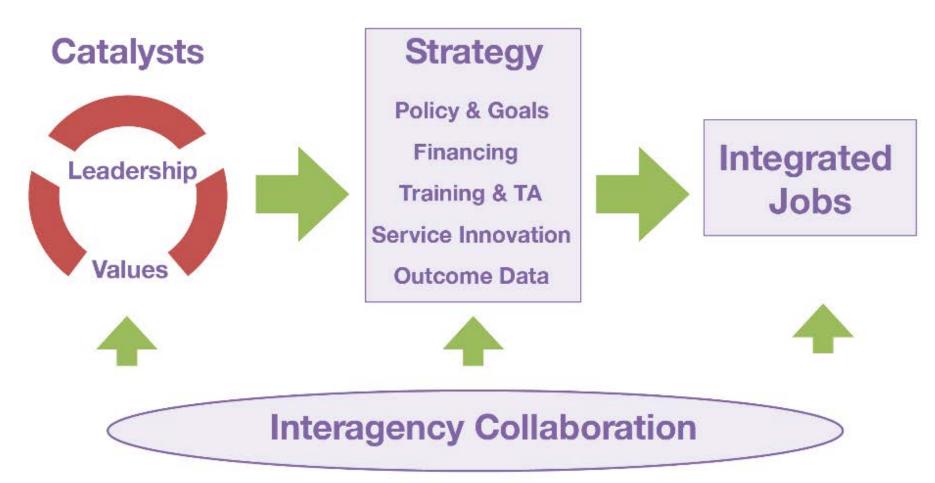
Participation in integrated employment services varies widely







Context matters Higher-Performing States Model







Why does this data matter?















Jean Winsor, PhD

Senior Research Associate
Institute for Community Inclusion
University of Massachusetts Boston
Jean.Winsor@umb.edu

www.statedata.info www.thinkwork.org



